High Performance End Launch Connectors Gi

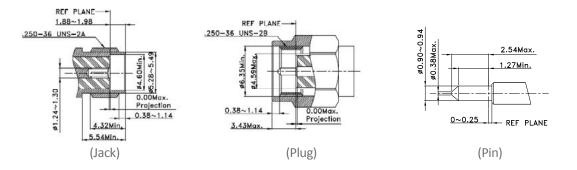
Gigalane

Unit : mm [Inch]

Introduction

GigaLane High Performance SMA Connectors are designed for applications up to 26.5 GHz in the common high frequency substrates and it is suitable for military and microwave frequencies.

Interface Standards(MIL-STD-348)



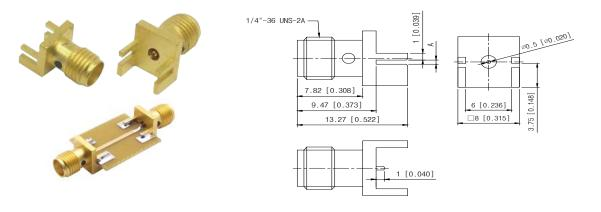
Specification

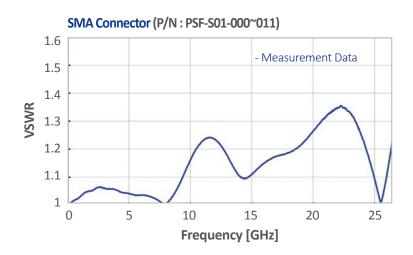
Electrical

Electrical				
Frequency	DC to 26.5 GHz	DC to 26.5 GHz		
Impedance	50 Ω			
VSWR (Only Connector)	1.3:1(@18 GHz), 1.43:1(@26.5 GHz)			
Insulation Resistance	5000 ΜΩ			
Dielectric Withstand Voltage	1000 Vrms max.			
Contact resistance - Outer Conductor - Inner Conductor	2mΩ max. 3mΩ max.			
Insertion Loss	0.3 dB max.			
RF Leakage	- 90 dB			
Power Handling	200 W @ 2 GHz			
Mechanical				
Mating Cycle (Durability)	500			
Recommended Mating Torque Proof Torque	0.9 ~ 1.13 Nm / 8 ~ 11.5 kgfcm 1.7 Nm / 15.0 lbs			
Coupling Nut Retention Force	270 N / 27.7 kgf / 61 lbs			
Center Contact Retention Force	2.6 pound (axial)			
Environmental				
Temperature	- 40°C to + 125°C			
Thermal Shock	condition B			
Corrosion (Salt Spray)	condition B, 5% Salt			
Shock	condition I			
Vibration	condition D			
Moisture Resistance	MIL-STD-202, method 106			
Materials				
Body	Brass	Gold Plated		
Center Contact	Beryllium Copper (BeCu)	Gold Plated		
Insulator	PTFE	-		

High Performance End Launch Connectors

GigaLane End Launch SMA Connector is designed for applications such as High Performance RF Circuit Boards. It is attached to RF circuit board by inserting the board edge between legs and soldering legs. It has excellent return Loss up to 26.5 GHz.





Unit : mm [Inch]

Part No.	DIM A.
PSF-S01-000	0.60 [0.024]
PSF-S01-001	0.80 [0.031]
PSF-S01-002	1.00 [0.039]
PSF-S01-003	1.10 [0.043]
PSF-S01-004	1.20 [0.047]
PSF-S01-005	1.30 [0.051]
PSF-S01-006	1.50 [0.059]
PSF-S01-007	1.60 [0.063]
PSF-S01-008	1.73 [0.068]
PSF-S01-009	2.10 [0.083]
PSF-S01-010	2.25 [0.089]
PSF-S01-011	3.60 [0.142]

*PCB Pattern See Appendix Fig 2.